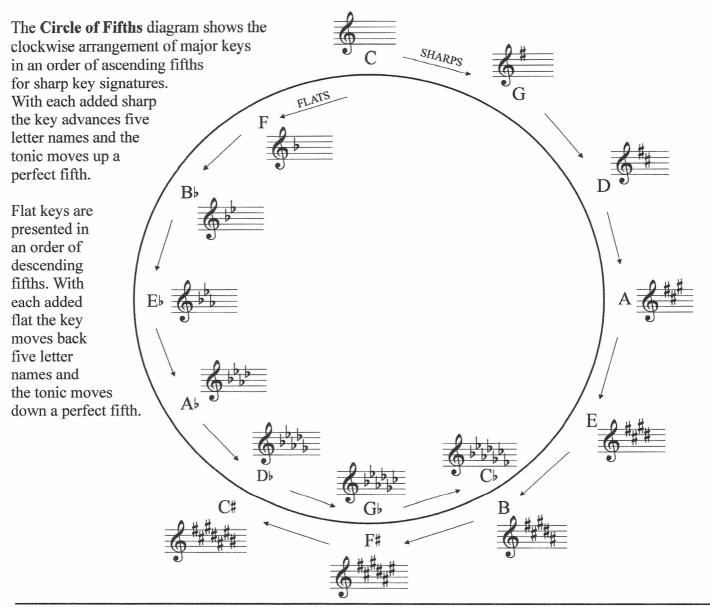
## The Circle of Fifths I



1. Write the flats in the order in which they are added as you go around the circle of fifths.

2. Write the sharps in the order in which they are added as you go around the circle of fifths.

F

3. Write the names of the keys with sharps in order as they appear on the circle of fifths.

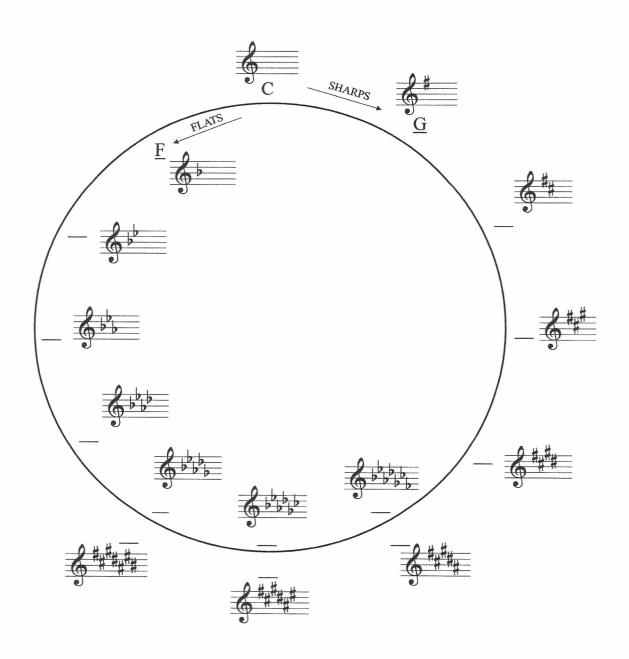
G

4. Write the names of the keys with flats in order as they appear on the circle of fifths.

ŀ

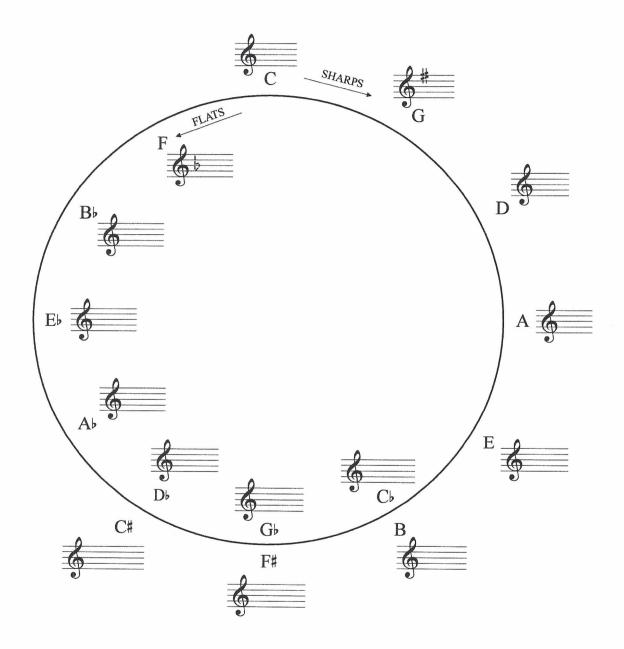
## The Circle of Fifths II

Complete the circle of fifths by writing the names of the missing keys.



## The Circle of Fifths III

Complete the circle of fifths by adding the missing key signatures.



## The Circle of Fifths IV

Complete the circle of fifths by writing in the names of the missing keys and their missing key signatures.

